


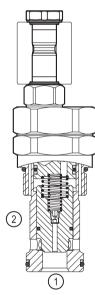
Edition: 03.2017

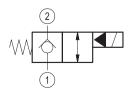
Solenoid operated valves pilot operated poppet type 2-way normally closed Special cavity, 004

VEI-16-NC_004



PATENT PENDING





OD.15.03.04 - Y - Z

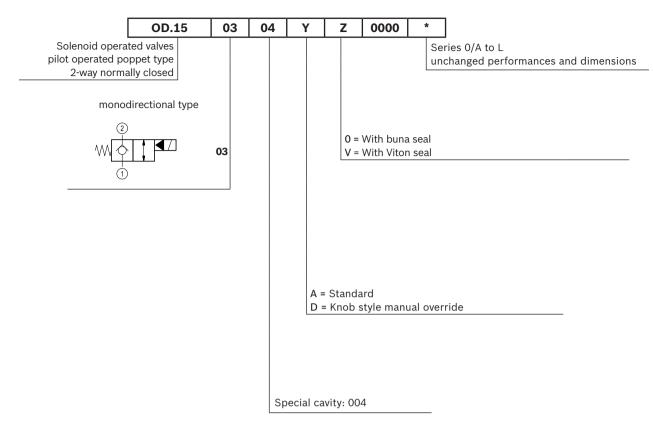
Technical data

New VEI-16 family incorporates a new solenoid concept providing excellent performance and enables cartridges to work in severe environment. Cartridges also incorporates advanced design of hydraulic parts providing excellent hydraulic performance.

Technical data

General		
Weight		1.13 kg (2.5 lbs)
Installation orientation		Optional
Ambient temperature range		-30 to 90 °C (-22 to 194 °F)
Hydraulic		
Max. operating pressure		350 bar (5000 psi)
Max. proof pressure		420 bar (6000 psi)
Rated flow		260 l/min (69 gpm)
Fatigue cycle life		1 million cycles at 350 bar
Max. internal leakage		20 drops/min.
Fluid temperature range		-20 to 80 °C (-4 to 176 °F)
Fluids: Mineral-based o viscosities of 20 to 380	-	h lubricating properties at
Installation torque		110 - 130 Nm (81 - 96 ft-lbs)
Recommended degree of fluid contamination		Nominal value max. 25 µm (NAS 8) ISO 4406 19/17/14
Special cavity		004 see 18325-75
Lines bodies and standard assemblies		Please refer to section "Hydaulic integrated circuit" or consult factory
Seal kit	code material no.	RG0004020520100 R930001696
Seal kit coil	code material no.	RG01Z0010000100 R930058940
Other technical data		See data sheet 18350-50
Electrical		
Type of voltage		DC voltage
Coil type		D36 see 18325-90
Supply voltage		See data sheet 18325-90
Voltage tolerance against ambient temperature		See characteristic curve
Power consumption		20 W
Duty cycle coil		See characteristic curves %
Type of protection		See data sheet 18325-90
Note: Coils must be ord	ered separately	1

Ordering code

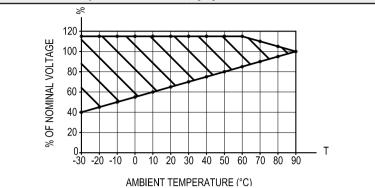


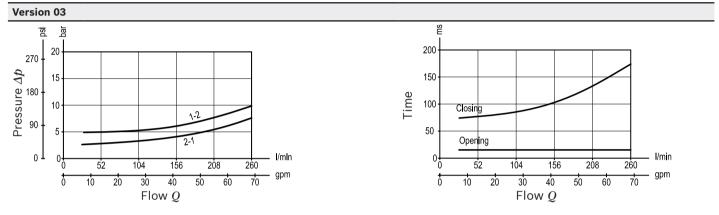
Туре	Material number
OD150304A000000	R930064807
OD150304D000000	R930064862

Туре	Material number

Characteristic curves

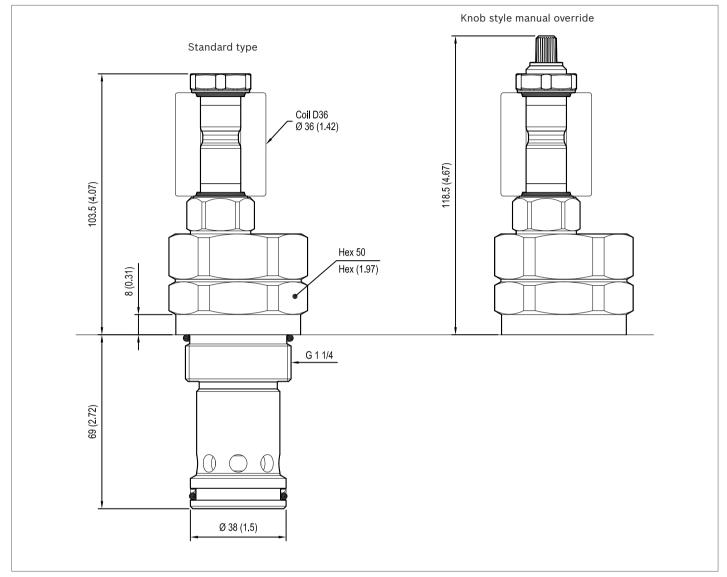
All Versions - Admissible supply voltage Vs. Ambient temperature at 100% duty cycle





Dimensions

Solenoid operated valves, poppet 2-way normally closed



Bosch Rexroth Oil Control S.p.A.

Via Leonardo da Vinci 5 P.O. Box no. 5 41015 Nonantola – Modena, Italy Tel. +39 059 887 611 Fax +39 059 547 848 compact-hydraulics-cv@boschrexroth.com www.boschrexroth.com/compacthydraulics © This document, as well as the data, specifications and other information set forth in it, are the exclusive property of Bosch Rexroth Oil Control S.p.a.. It may not be reproduced or given to third parties without its consent. The data specified above only serve to describe the product. No statements concerning a certain condition or suitability for a certain application can be derived from our information. The information given does not release the user from the obligation of own judgment and verification. It must be remembered that our products are subject to a natural process of wear and aging. Subject to change.