

Solenoid operated valves pilot operated poppet type 2-way normally open Special cavity, 019-E

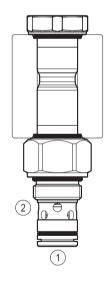
VEI-16-08S-NA

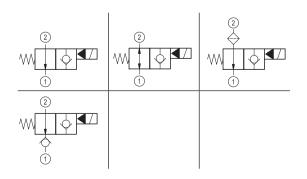
OD.15 - X - 19 - Y - Z-00

RE 18323-28Edition: 03.2017
Replaces: 07.2016



PATENT PENDING





Technical data

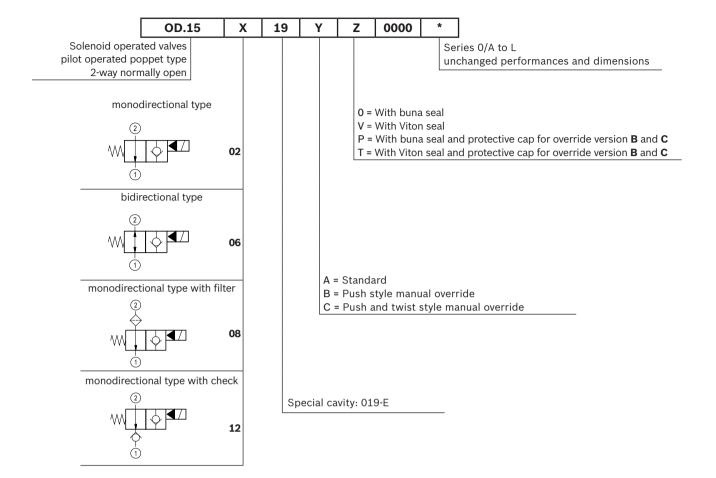
New VEI-16 family incorporates a new solenoid concept providing excellent performance and enables cartridges to work in severe environment. Cartridges also incorporates advanced design of hydraulic parts providing excellent hydraulic performance.

Technical data

General		
Weight		0.15 kg (0.33 lbs)
Installation orientation		Unrestricted
Ambient temperature range		-30 to 90 °C (-22 to 194 °F)
Hydraulic		'
Max. operating pressure		350 bar (5000 psi)
Flow range		0.5 - 40 l/min (0.1 - 11 gpm)
Fatigue cycle life		2 million cycles at 350 bar 150000 cycles at 420 bar
Max. internal leakage		5 drops/min.
Switching time		Closing ≤ 100 ms
		Opening ≤ 30 ms
Fluid temperature range		-20 to 80 °C (-4 to 176 °F)
Fluids: Mineral-based or synthetics with lubricating properties at viscosities of 20 to 380 mm ² /s (cSt)		
Installation torque		39 - 51 Nm (29 - 38 ft-lbs)
Recommended degree of fluid contamination		Nominal value max. 10 μm (NAS 8) ISO 4406 19/17/14
MTTFd		150 years see RE 18350-51
Special cavity		019-E see 18325-75
Seal kit for X=02,06,08	code	RG19E201052010
Seal kit for X=12	material no.	R934003560 RG19E201053010
Seal Kit IOI X-12		R934003561
Seal kit coil	code	RG01Z0010000100
	material no.	R930058940
Other technical data		See data sheet 18350-50
Electrical		
Type of voltage		DC voltage
Coil type		D36
Supply voltage		See data sheet 18325-90
Voltage tolerance against ambient temperature		See characteristic curve
Power consumption		20 W
Type of protection		See data sheet 18325-90
Note: Coils must be orde	ered separatel	у

Ordering code

2

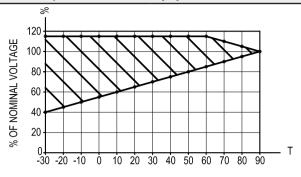


Туре	Material number
OD150619A000000	R930058434
OD150619B000000	R930058437
OD150819A000000	R930058426
OD150819B000000	R930060936
OD150219A000000	R930060915

Туре	Material number
OD150219B000000	R930060917
OD151219A000000	R930060944
OD151219B000000	R930060946

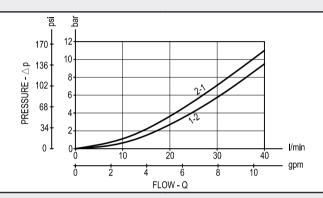
Characteristic curves

All Versions - Admissible supply voltage Vs. Ambient temperature at 100% duty cycle

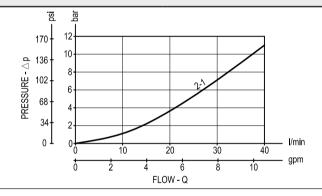


AMBIENT TEMPERATURE (°C)

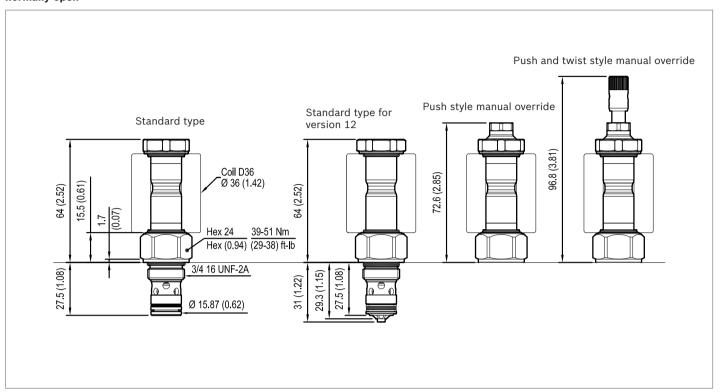
Version 02-06-08

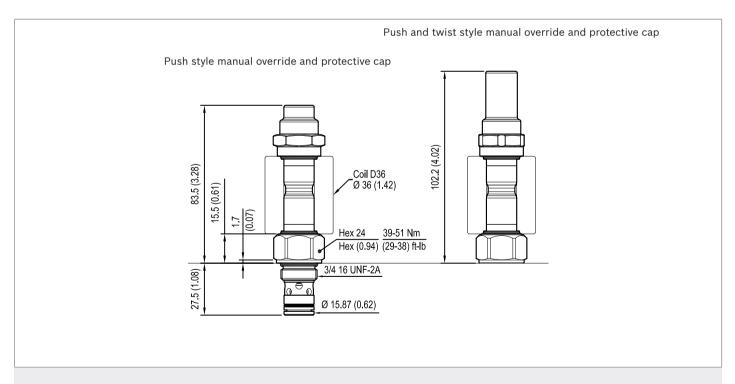


Version 12



Dimensions Solenoid operated valves, poppet 2-way normally open





Bosch Rexroth Oil Control S.p.A.

Via Leonardo da Vinci 5 P.O. Box no. 5 41015 Nonantola – Modena, Italy Tel. +39 059 887 611 Fax +39 059 547 848 compact-hydraulics-cv@boschrexroth.com www.boschrexroth.com/compacthydraulics © This document, as well as the data, specifications and other information set forth in it, are the exclusive property of Bosch Rexroth Oil Control S.p.a.. It may not be reproduced or given to third parties without its consent. The data specified above only serve to describe the product. No statements concerning a certain condition or suitability for a certain application can be derived from our information. The information given does not release the user from the obligation of own judgment and verification. It must be remembered that our products are subject to a natural process of wear and aging. Subject to change.