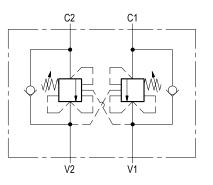
# Dual counterbalance, relief compensated

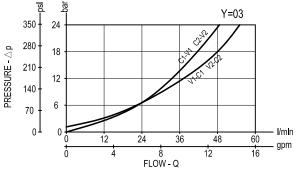
# A-VBSO-DE-CC-30



# Description

It provides static and dynamic control of load by regulating the flow IN and OUT of the actuator, through ports C1 and C2. This valve module includes 2 sections, each one composed by a check and a relief valve with balanced piston, pilot assisted by pressure in the opposite line: the check section allows free flow into the actuator, then holds the load against reverse movement; with pilot pressure applied at the line across, the pressure setting of the relief is reduced in proportion to the stated ratio until opening and allowing controlled reverse flow. Relief operates at the valve setting independent of back-pressure, but the piloted opening remains subject to additive pressure at V1 or V2.

### Performance



# **Technical data**

#### Hydraulic

Max. operating pressure	bar (psi)	350 (5000)
Max. flow	l/min (gpm)	60 (16)

Relief setting: at least 1.3 times the highest expected load.

#### General

Manifold material		Steel
Weight		see "Dimensions"
Fluid temperature range	°C (°F)	between -30 (-22) and +100 (212)
Other technical data		see data sheet RE 18350-50

Note: for applications outside these parameters, please consult us.

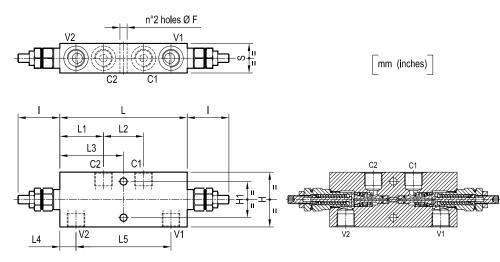
1/2

# Replaces: RE 18307-67/04.10

RE 18307-67/07.14

08.44.04 - X - Y - Z

#### Dimensions



35 (1.38)	112.6 (4.43)	19.2 (0.76)	75.5 (2.97)	47.6 (1.87)	51.7 (2.04)	151 (5.95)	49.5 (1.95)	43 (1.69)	65 (2.56)	8.5 (0.34)		G 1/2	2.6 (5.7)
30 (1.18)	109.6 (4.32)		75.5 (2.97)	47.6 (1.87)	51.7 (2.04)	151 (5.95)	49.5 (1.95)	38 (1.5)	55 (2.17)	8.5 (0.34)		G 3/8	2.0 (4.4)
S	L5	L4	L3	L2	L1	L	I	H1	Н	F		Y	Weight kg (lbs)

# Ordering code

= 03

		08.44.0	)4	X	Y	Z
Dual counterl relief compen	,					
Pilot ratio						
<b>= 03</b> 4.2:	1					=
						=
Port sizes	V1-V2	C1-C2				Ta
= 02	G 3/8	G 3/8				C

	SPRINGS					
	Adj. pressure	Pres. increase	Std. setting			
	range	bar/turn	Q=5 (I/min.)			
	bar (psi)	(psi/turn)	bar (psi)			
= 20	60-210	75	200			
	(870-3000)	(1088)	(2900)			
= 35	100-350	165	350			
	(1450-5000)	(2393)	(5000)			

Tamper resistant cap code 11.04.23.003 R930000754

ар	
2	
,	1

Туре	Material number
08440403022000A	R930006986
08440403023500A	R930006987
08440403032000A	R930006978
08440403033500A	R930006979

G 1/2

G 1/2

Туре	Material number

Bosch Rexroth Oil Control S.p.A. Via Leonardo da Vinci 5 P.O. Box no. 5 41015 Nonantola – Modena, Italy Tel. +39 059 887 611 Fax +39 059 547 848 motion-control-valves@oilcontrol.com www.boschrexroth.com  $\ensuremath{\mathbb{C}}$  This document, as well as the data, specifications and other information set forth in it, are the exclusive property of Bosch Rexroth Oil Control S.p.a.. It may not be reproduced or given to third parties without its consent.

The data specified above only serve to describe the product. No statements concerning a certain condition or suitability for a certain application can be derived from our information. The information given does not release the user from the obligation of own judgment and verification. It must be remembered that our products are subject to a natural process of wear and aging.

Subject to change.