

RE 18307-58/04.10

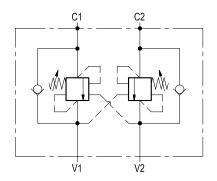
1/2 Replaces: RE 00171/02.07

# Dual counterbalance



**VBSO-DE-NN-FC2** 

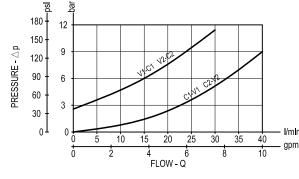
05.42.48 - X - Y - Z



# **Description**

It provides static and dynamic control of load by regulating the flow IN and OUT of the actuator, through ports C1 and C2. This valve module includes 2 sections, each one composed by a check and a relief valve pilot assisted by pressure in the opposite line: the check section allows free flow into the actuator, then holds the load against reverse movement; with pilot pressure applied at the line across, the pressure setting of the relief is reduced in proportion to the stated ratio until opening and allowing controlled reverse flow. Back-pressure at V1 or V2 is additive to the pressure setting in all functions.

## **Performance**



# **Technical data**

#### Hydraulic

Operating pressure	bar (psi)	up to 210 (3000)
Max. flow	l/min (gpm)	40 (11)

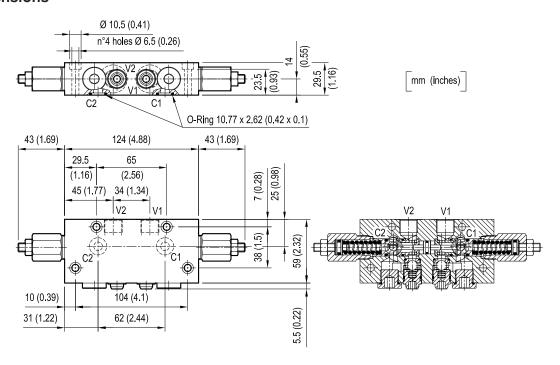
Relief setting: at least 1.3 times the highest expected load.

## General

Manifold material		Aluminium	
 Note: aluminium bodies are often strong enough for operating pressures exceeding 210 bar (3000 psi), depending from the fatigue life expected in the specific application. If in doubt, consult our Service Network.			
Weight	kg (lbs)	0.75 (1.65)	
Fluid temperature range	°C (°F)	between -30 (-22) and +100 (212)	
Other technical data		see data sheet RE 18350-50	

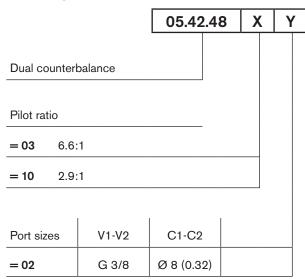
Note: for applications outside these parameters, please consult us.

## **Dimensions**



Z

# Ordering code



	SPRINGS				
	Adj. pressure	Pres. increase	Std. setting		
	range	bar/turn	Q=5 (I/min.)		
	bar (psi)	(psi/turn)	bar (psi)		
= 20	60-210	54	200		
	(900-3000)	(783)	(2900)		
= 35	120-350	118	350		
	(1750-5000)	(1711)	(5000)		

Туре	Material number	
054248030220000	R930001879	
054248030235000	R930001880	
054248100220000	R930001882	
054248100235000	R930001883	

Туре	Material number	

Bosch Rexroth Oil Control S.p.A. Via Leonardo da Vinci 5 P.O. Box no. 5

41015 Nonantola - Modena, Italy

Tel. +39 059 887 611 Fax +39 059 547 848

motion-control-valves@oilcontrol.com www.boschrexroth.com

 $\ensuremath{\mathbb{C}}$  This document, as well as the data, specifications and other information set forth in it, are the exclusive property of Bosch Rexroth Oil Control S.p.a.. It may not be reproduced or given to third parties without its consent.

The data specified above only serve to describe the product. No statements concerning a certain condition or suitability for a certain application can be derived from our information. The information given does not release the user from the obligation of own judgment and verification. It must be remembered that our products are subject to a natural process of wear and aging. Subject to change.