

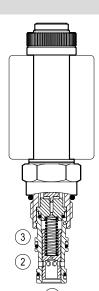
RE 18323-61/03.20 1/4 Replaces: RE 18323-61/01.16

1. Dalla

Proportional valves pilot operated pressure reducing

Common cavity, Size 10

VEP-5A-2R-06-P



General ⁽¹⁾		
Weight	kg (lbs)	0.3 (0.66)
Installation orientation		Optional
Ambient temperature range	°C (°F)	-30 to 60 (-22 to 140)
Salt spray test to DIN EN ISO 9227:2017-07		500h

DIN LN 100 3221.2011 01		
Hydraulic		
Max. operating pressure port 2	bar (psi)	280 (4000)
Max. operating pressure port 1	bar (psi)	210 (3000)
Flow range	l/min.(gpm)	2-60 (0.5-16)
Max. internal leakage cm ³ /min.	(cu.in./min.)	50 (3)
Fluid temperature range	°C (°F)	-20 to 80 (-4 to 176)
Fluids		Mineral-based or syn with lubricating prop viscosities of 15 to 380 m
Installation torque	Nm (ft-lbs)	44-56 (33-41)
Recommended degree contamination	of fluid	Nominal value max. 10µ ISO 4406 19/17/14
Cavity		CA-10A-3N see RE 18

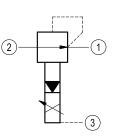
Other technical data

Fluids		with lubricating properties at viscosities of 15 to 380 mm ² /s (cSt)	
Installation torque	Nm (ft-lbs)	44-56 (33-41)	
Recommended degree of fluid contamination		Nominal value max. 10µm (NAS 8) ISO 4406 19/17/14	
Cavity		CA-10A-3N see RE 18325-70	
Lines bodies and standard assemblies		Please refer to section "Hydaulic integrated circuit" or consult factory	
Seal kit r		RG10A3010520100 R901111369	
Seal kit coil r		RG19A1PNBR7010 R934003964	

synthetics

See data sheet RE 18350-50

Version 06



Electrical

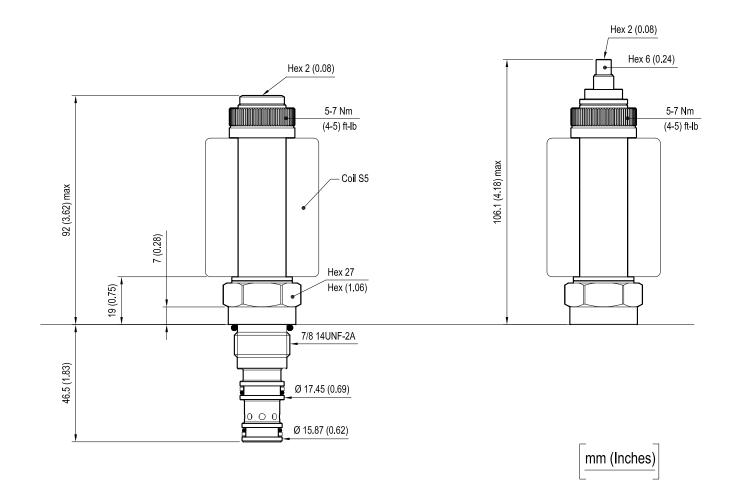
Licetheal		
Type of voltage		12 DC voltage
Coil type		S5
Supply voltage		See data sheet RE 18325-90
Nominal voltage		± 10%
Power consumption	W	23
Duty cycle	%	100
Type of protection		See data sheet RE 18325-90

Note: Coils must be ordered separately.

OD.91.06.77 - Y - 00

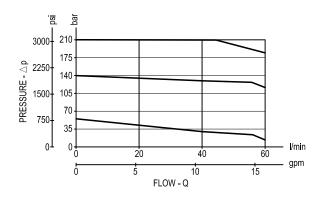
Dimensions

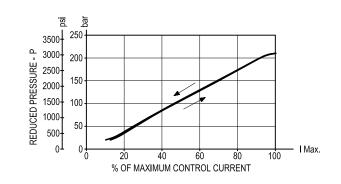
Proportional valves pilot operated pressure reducing



Allowed back pressure at port 3 (Y): 5 bar (73 psi) max

Performance graphs





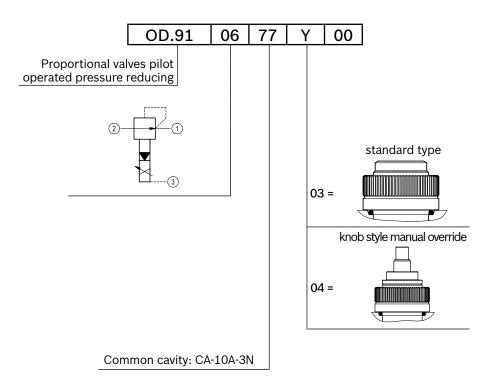
	I	P bar (psi)	Coils
I min:	0.1 A	15 (218)	12 DC
I max:	1.3 A	210 (3045)	12 DC
PMW Frequency: 120-150 Hz			
Hysteresis: < 5%			

Note (1): It is recommended to use coil 12 DC.

Note (2): It is recommended to bleed air carefully before operation.

Note (3): Performance using coil without diode.

Ordering code



Туре	Material number	Туре	Material number
OD910677030000	R901118933		
OD910677040000	R901126868		

Bosch Rexroth Oil Control S.p.A. Via Leonardo da Vinci 5 P.O. Box no. 5 41015 Nonantola – Modena, Italy Tel. +39 059 887 611 Fax +39 059 547 848 compact-hydraulics-cv@boschrexroth.com www.boschrexroth.com/compacthydraulics © This document, as well as the data, specifications and other information set forth in it, are the exclusive property of Bosch Rexroth Oil Control S.p.a.. It may not be reproduced or given to third parties without its consent.

The data specified above only serve to describe the product. No statements concerning a certain condition or suitability for a certain application can be derived from our information. The information given does not release the user from the obligation of own judgment and verification. It must be remembered that our products are subject to a natural process of wear and aging.

Subject to change.