

# Counterbalance, vented guided poppet type Common cavity, Size 08

VBST-08AA

04.59.08 - X - 56 - Z

**RE 18320-11**Edition: 10.2019
Replaces: 02.2019



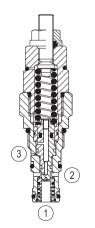
# **Description**

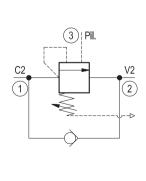
When pressure at 2 rises above the spring bias pressure, the check seat is pushed away from the piston and flow is allowed from 2 to 1. When load pressure at 1 rises above the pressure setting, the direct-acting, relief function is activated and flow is relieved from 1 to 2. With pilot pressure at 3, the pressure setting is reduced in proportion to the stated ratio of the valve, until fully open with free-flow from 1 to 2. The spring chamber is vented to atmosphere allowing operation of all functions independent of back-pressure at 2.

Technical data		
Max. operating pressure	350 bar (5000 psi)	
Max. flow	30 l/min (8 gpm)	
Max. internal leakage <sup>1)</sup>	15 drops/min.	
Fluid temperature range	-30 to 100 °C (-22 to 212 °F)	
Installation torque	34 - 41 Nm (25 - 30 ft-lbs)	
Weight	0.19 kg (0.42 lbs)	
MTTFD	150 years see RE 18350-51	
Cavity	CA-08A-3C (see data sheet 18325-70)	
Lines bodies and standard assemblies	Please refer to section "Hydraulic integrated circuit" or consult factory	
Seal kit <sup>2)</sup>	Code: RG08A9010520100	
	material no: R901101592	
Fluids	Mineral-based or synthetics with lubricating properties at viscosities of 10 to 500 mm <sup>2</sup> /s (cSt)	
Recommended degree of fluid contamination	Nominal value max. 10µm (NAS 8) / ISO 4406 19/17/14	
Installation position	No restrictions	
Other Technical Data	See data sheet 18350-50	

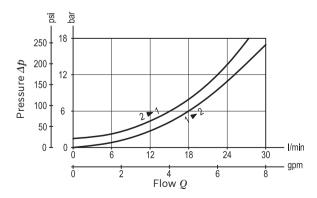
Pressure setting: at least 1.3 times the load induced pressure.

- 1) At 70% of pressure setting
- 2) Only external seals for 10 valves






#### **Characteristic curve**







56 Common cavity, Size 08

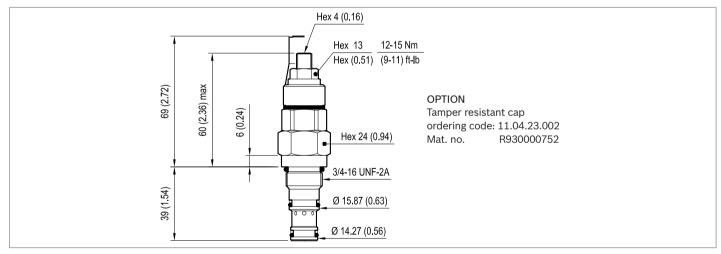
representative for ordering code.

### **Preferred types**

Туре	Material number
04590803562000B	R901096065
04590803563500B	R901096066

Туре	Material number

# **Dimensions**



# Bosch Rexroth Oil Control S.p.A.

Via Leonardo da Vinci 5 P.O. Box no. 5 41015 Nonantola - Modena, Italy Tel. +39 059 887 611 Fax +39 059 547 848

compact-hydraulics-cv@boschrexroth.com www.boschrexroth.com/compacthydraulics

© This document, as well as the data, specifications and other information set forth in it, are the exclusive property of Bosch Rexroth Oil Control S.p.a.. It may not be reproduced or given to third parties without its consent. The data specified above only serve to describe the product. No statements concerning a certain condition or suitability for a certain application can be derived from our information. The information given does not release the user from the obligation of own judgment and verification. It must be remembered that our products are subject to a natural process of wear and aging. Subject to change.